On Behalf Of: Merit Commercial Windows, Inc

Address:10720 Richmond Hwy ATe A
Lorton, VA 22079Phone:703-827-0003Fax:7038274005Bid By:STEVE DAVISContact:Steve DavisEmail:steve@meritwindows.comPhone:703-827-0003

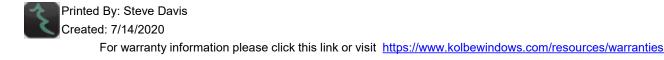
- Bill To/Ship To: DAVID BEND NEED ADDRESS TAKOMA PARK, MD 20910 Phone: 415-336-2278 Email: David Bend <dave.d.bend@gmail.com>
 - Job Site: DAVID BEND NEED ADDRESS TAKOMA PARK, MD 20910 Phone: 415-336-2278





We're for the visionaries.[™]

Quote TBDD: Bend Residence-Takoma Park MD Project: Bend Residence-Takoma Park MD Printed: 7/14/2020 8:50:43 PM



2020 Pricing

Line	Label	UOM	Quantity	Unit Price	Extended Price
001	DOWNSTAIRS	EA	(4)	\$1,804.41	\$7,217.64

EA

(1)

PERFORMANCE: Standard Performance

UNIT - Heritage Rectangle Double Hung - Complete Unit, Sterling, Wood Sash, Basic Jamb Profile: Beveled, Even Split, 5/8" Performance Divided Lites, Second Bar Size: 0", Bar Profile - Interior: Ovolo, Mill Finish Spacers

GLASS: Glass Thickness: Double Glazed, Solar Low-E, Mill Finish Spacer, Glass Preserve / Neat Coating: Glass Preserve without Neat Coating, Ovolo Glazing Bead

HARDWARE-ACCESSORIES: Lock Style: Signature, Clay (Rustic) Hardware, Screen: Half Screen, BetterVue Fiberglass Screen, Jambliner: Beige

CASING-JAMBS-TRIM: Standard Brickmould , Standard Sill Nosing , Apply Exterior Casing/Accessories, 5 5/16" Jambs, Jambs Applied, 10 1/16" Clips

SPECIES-FINISH-COLOR: Leave All Pine, Exterior Frame Finish: K-Kron2, Exterior Sash Finish: K-Kron2, Match All Exterior Colors, Ultra Pure White Exterior, Colored Prefinish Interior Frame, Colored Prefinish Interior Sash, Match All Interior Colors, Ultra Pure White Interior, Jambliner Cover: Wood Wrapped, Vertical Weatherstrip Color: Beige, Standard Fingerjoints

MANUFACTURER NOTES:

Number of installation clips applied is configured for a DP20 installation design pressure. Kolbe also recommends adding an additional 1/2" to the standard rough opening.

002 DOWNSTAIRS

PERFORMANCE: Standard Performance

UNIT - Heritage Rectangle Inswing Casement - Complete Unit, Inswing, Hinging (Outside View): Left, Wood Sash, 5/8" Performance Divided Lites, Second Bar Size: 1 1/8", Bar Profile - Interior: Ovolo, Mill Finish Spacers

GLASS: Glass Thickness: Double Glazed, Solar Low-E, Mill Finish Spacer, Glass Preserve / Neat Coating: Glass Preserve without Neat Coating, Ovolo Glazing Bead

HARDWARE-ACCESSORIES: Multi-Point Lock, Clay (Rustic) Hardware, Bright Brass Hinges, BetterVue Fiberglass Screen

CASING-JAMBS-TRIM: Standard Brickmould , Standard Sill Nosing , Apply Exterior Casing/Accessories, 5 5/16" Jambs, 10 1/16" Clips

SPECIES-FINISH-COLOR: Leave All Pine, Exterior Frame Finish: K-Kron2, Exterior Sash Finish: K-Kron2, Match All Exterior Colors, Ultra Pure White Exterior, Colored Prefinish Interior Frame, Colored Prefinish Interior Sash, Match All Interior Colors, Ultra Pure White Interior, Beige Weatherstrip, Standard Fingerjoints


MANUFACTURER NOTES:

Opening(s) designated by a circled 'E' meet most national building codes for emergency escape and rescue requirements. Check local codes for product compliance for desired application., Number of installation clips applied is configured for a DP20 installation design pressure. Kolbe also recommends adding an additional 1/2" to the standard rough opening.





\$1,487.04



\$1,487.04





EA

EA

(1)

(1)

\$1,804.41

003 CHILD'S BED 1

PERFORMANCE: Standard Performance

UNIT - Heritage Rectangle Double Hung - Complete Unit, Sterling, Wood Sash, Basic Jamb Profile: Beveled, Even Split, 5/8" Performance Divided Lites, Second Bar Size: 0", Bar Profile - Interior: Ovolo, Mill Finish Spacers

GLASS: Glass Thickness: Double Glazed, Solar Low-E, Mill Finish Spacer, Glass Preserve / Neat Coating: Glass Preserve without Neat Coating, Ovolo Glazing Bead

HARDWARE-ACCESSORIES: Lock Style: Signature, Clay (Rustic) Hardware, Screen: Half Screen, BetterVue Fiberglass Screen, Jambliner: Beige

CASING-JAMBS-TRIM: Standard Brickmould , Standard Sill Nosing , Apply Exterior Casing/Accessories, 5 5/16" Jambs, Jambs Applied, 10 1/16" Clips

SPECIES-FINISH-COLOR: Leave All Pine, Exterior Frame Finish: K-Kron2, Exterior Sash Finish: K-Kron2, Match All Exterior Colors, Ultra Pure White Exterior, Colored Prefinish Interior Frame, Colored Prefinish Interior Sash, Match All Interior Colors, Ultra Pure White Interior, Jambliner Cover: Wood Wrapped, Vertical Weatherstrip Color: Beige, Standard Fingerjoints

MANUFACTURER NOTES:

Number of installation clips applied is configured for a DP20 installation design pressure. Kolbe also recommends adding an additional 1/2" to the standard rough opening.

004 CHILD'S BED 2

PERFORMANCE: Standard Performance

UNIT - Heritage Rectangle Double Hung - Complete Unit, Sterling, Wood Sash, Basic Jamb Profile: Beveled, Even Split, 5/8" Performance Divided Lites, Second Bar Size: 0", Bar Profile - Interior: Ovolo, Mill Finish Spacers

GLASS: Glass Thickness: Double Glazed, Solar Low-E, Mill Finish Spacer, Glass Preserve / Neat Coating: Glass Preserve without Neat Coating, Ovolo Glazing Bead


HARDWARE-ACCESSORIES: Lock Style: Signature, Clay (Rustic) Hardware, Screen: Half Screen, BetterVue Fiberglass Screen, Jambliner: Beige

CASING-JAMBS-TRIM: Standard Brickmould , Standard Sill Nosing , Apply Exterior Casing/Accessories, 5 5/16" Jambs, Jambs Applied, 10 1/16" Clips

SPECIES-FINISH-COLOR: Leave All Pine, Exterior Frame Finish: K-Kron2, Exterior Sash Finish: K-Kron2, Match All Exterior Colors, Ultra Pure White Exterior, Colored Prefinish Interior Frame, Colored Prefinish Interior Sash, Match All Interior Colors, Ultra Pure White Interior, Jambliner Cover: Wood Wrapped, Vertical Weatherstrip Color: Beige, Standard Fingerjoints

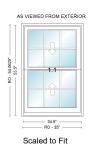
MANUFACTURER NOTES:

Number of installation clips applied is configured for a DP20 installation design pressure. Kolbe also recommends adding an additional 1/2" to the standard rough opening.



\$1,804.41

Rough Opening: 35" X 54 1/16" Frame Size: 34 1/2" X 53 1/2" Unit Dimension: 36 7/8" X 55 3/16"



\$1,804.41

\$1,804.41





EA

EA

(2)

(1)

\$1,804.41

005 ADULT BED

PERFORMANCE: Standard Performance

UNIT - Heritage Rectangle Double Hung - Complete Unit, Sterling, Wood Sash, Basic Jamb Profile: Beveled, Even Split, 5/8" Performance Divided Lites, Second Bar Size: 0", Bar Profile - Interior: Ovolo, Mill Finish Spacers

GLASS: Glass Thickness: Double Glazed, Solar Low-E, Mill Finish Spacer, Glass Preserve / Neat Coating: Glass Preserve without Neat Coating, Ovolo Glazing Bead

HARDWARE-ACCESSORIES: Lock Style: Signature, Clay (Rustic) Hardware, Screen: Half Screen, BetterVue Fiberglass Screen, Jambliner: Beige

CASING-JAMBS-TRIM: Standard Brickmould , Standard Sill Nosing , Apply Exterior Casing/Accessories, 5 5/16" Jambs, Jambs Applied, 10 1/16" Clips

SPECIES-FINISH-COLOR: Leave All Pine, Exterior Frame Finish: K-Kron2, Exterior Sash Finish: K-Kron2, Match All Exterior Colors, Ultra Pure White Exterior, Colored Prefinish Interior Frame, Colored Prefinish Interior Sash, Match All Interior Colors, Ultra Pure White Interior, Jambliner Cover: Wood Wrapped, Vertical Weatherstrip Color: Beige, Standard Fingerjoints

MANUFACTURER NOTES:

Number of installation clips applied is configured for a DP20 installation design pressure. Kolbe also recommends adding an additional 1/2" to the standard rough opening.

006 ADULT BED

PERFORMANCE: Standard Performance

UNIT - Heritage Rectangle Double Hung - Complete Unit, Sterling, Wood Sash, Basic Jamb Profile: Beveled, Even Split, 5/8" Performance Divided Lites, Second Bar Size: 0", Bar Profile - Interior: Ovolo, Mill Finish Spacers

GLASS: Glass Thickness: Double Glazed, Solar Low-E, Mill Finish Spacer, Glass Preserve / Neat Coating: Glass Preserve without Neat Coating, Ovolo Glazing Bead


HARDWARE-ACCESSORIES: Lock Style: Signature, Clay (Rustic) Hardware, Screen: Half Screen, BetterVue Fiberglass Screen, Jambliner: Beige

CASING-JAMBS-TRIM: Standard Brickmould , Standard Sill Nosing , Apply Exterior Casing/Accessories, 5 5/16" Jambs, Jambs Applied, 10 1/16" Clips

SPECIES-FINISH-COLOR: Leave All Pine, Exterior Frame Finish: K-Kron2, Exterior Sash Finish: K-Kron2, Match All Exterior Colors, Ultra Pure White Exterior, Colored Prefinish Interior Frame, Colored Prefinish Interior Sash, Match All Interior Colors, Ultra Pure White Interior, Jambliner Cover: Wood Wrapped, Vertical Weatherstrip Color: Beige, Standard Fingerjoints

MANUFACTURER NOTES:

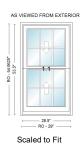
Number of installation clips applied is configured for a DP20 installation design pressure. Kolbe also recommends adding an additional 1/2" to the standard rough opening.



\$1,804.41

\$1,683.45

Rough Opening: 35" X 54 1/16" Frame Size: 34 1/2" X 53 1/2" Unit Dimension: 36 7/8" X 55 3/16"



\$3,366.90



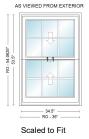


007 UPSTAIRS BATH

EA

(1)

\$1,804.41 \$1,804.41



Rough Opening: 35" X 54 1/16" Frame Size: 34 1/2" X 53 1/2" Unit Dimension: 36 7/8" X 55 3/16"

PERFORMANCE: Standard Performance

UNIT - Heritage Rectangle Double Hung - Complete Unit, Sterling, Wood Sash, Basic Jamb Profile: Beveled, Even Split, 5/8" Performance Divided Lites, Second Bar Size: 0", Bar Profile - Interior: Ovolo, Mill Finish Spacers

GLASS: Glass Thickness: Double Glazed, Solar Low-E, Mill Finish Spacer, Glass Preserve / Neat Coating: Glass Preserve without Neat Coating, Ovolo Glazing Bead

HARDWARE-ACCESSORIES: Lock Style: Signature, Clay (Rustic) Hardware, Screen: Half Screen, BetterVue Fiberglass Screen, Jambliner: Beige

CASING-JAMBS-TRIM: Standard Brickmould , Standard Sill Nosing , Apply Exterior Casing/Accessories, 5 5/16" Jambs, Jambs Applied, 10 1/16" Clips

SPECIES-FINISH-COLOR: Leave All Pine, Exterior Frame Finish: K-Kron2, Exterior Sash Finish: K-Kron2, Match All Exterior Colors, Ultra Pure White Exterior, Colored Prefinish Interior Frame, Colored Prefinish Interior Sash, Match All Interior Colors, Ultra Pure White Interior, Jambliner Cover: Wood Wrapped, Vertical Weatherstrip Color: Beige, Standard Fingerjoints

MANUFACTURER NOTES:

Number of installation clips applied is configured for a DP20 installation design pressure. Kolbe also recommends adding an additional 1/2" to the standard rough opening.

800	BASEMENT	EA	(1)	\$1,643.26	\$1,643.26
			()		

PERFORMANCE: Standard Performance

UNIT - Heritage Rectangle Inswing Casement - Complete Unit, Inswing, Hinging (Outside View): Left, Wood Sash, 5/8" Performance Divided Lites, Second Bar Size: 0", Bar Profile - Interior: Ovolo, Mill Finish Spacers

GLASS: Glass Thickness: Double Glazed, Solar Low-E, Mill Finish Spacer, Glass Preserve / Neat Coating: Glass Preserve without Neat Coating, Ovolo Glazing Bead

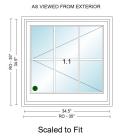
HARDWARE-ACCESSORIES: Multi-Point Lock, Antique Brass Hardware, Antique Brass Hinges, BetterVue Fiberglass Screen

CASING-JAMBS-TRIM: Standard Brickmould , Standard Sill Nosing , Apply Exterior Casing/Accessories, 5 5/16" Jambs, 10 1/16" Clips

SPECIES-FINISH-COLOR: Leave All Pine, Exterior Frame Finish: K-Kron2, Exterior Sash Finish: K-Kron2, Match All Exterior Colors, Ultra Pure White Exterior, Colored Prefinish Interior Frame, Colored Prefinish Interior Sash, Match All Interior Colors, Ultra Pure White Interior, Beige Weatherstrip, Standard Fingerjoints

MANUFACTURER NOTES:

Opening(s) designated by a circled 'E' meet most national building codes for emergency escape and rescue requirements. Check local codes for product compliance for desired application., Number of installation clips applied is configured for a DP20 installation design pressure. Kolbe also recommends adding an additional 1/2" to the standard rough opening.



Rough Opening: 35" X 35" Frame Size: 34 1/2" X 34 1/2" Unit Dimension: 36 3/4" X 36 15/64"



EA

EA

(1)

(1)

\$1,430.72

009 **DOWNSTAIRS**

PERFORMANCE: Standard Performance

UNIT - Heritage Rectangle Inswing Casement - Complete Unit, Inswing, Hinging (Outside View): Left, Wood Sash, 5/8" Performance Divided Lites, Second Bar Size: 1 1/8", Bar Profile - Interior: Ovolo, Mill Finish Spacers

GLASS: Glass Thickness: Double Glazed, Solar Low-E, Mill Finish Spacer, Glass Preserve / Neat Coating: Glass Preserve without Neat Coating, Ovolo Glazing Bead

HARDWARE-ACCESSORIES: Multi-Point Lock, Antique Brass Hardware, Antique Brass Hinges, BetterVue Fiberglass Screen

CASING-JAMBS-TRIM: Standard Brickmould , Standard Sill Nosing , Apply Exterior Casing/Accessories, 5 5/16" Jambs, 10 1/16" Clips

SPECIES-FINISH-COLOR: Leave All Pine, Exterior Frame Finish: K-Kron2, Exterior Sash Finish: K-Kron2, Match All Exterior Colors, Ultra Pure White Exterior, Colored Prefinish Interior Frame, Colored Prefinish Interior Sash, Match All Interior Colors, Ultra Pure White Interior, Beige Weatherstrip, Standard Fingerjoints

MANUFACTURER NOTES:

Number of installation clips applied is configured for a DP20 installation design pressure. Kolbe also recommends adding an additional 1/2" to the standard rough opening.

010 BASEMENT BATH

PERFORMANCE: Standard Performance

UNIT - Heritage Rectangle Awning - Complete Unit, Push Out, Hinging: Venting, Wood Sash, 1 1/8" Performance Divided Lites, Second Bar Size: 0", Bar Profile - Interior: Ovolo, Mill Finish Spacers

GLASS: Glass Thickness: Double Glazed, Solar Low-E, Mill Finish Spacer, Glass Preserve / Neat Coating: Glass Preserve without Neat Coating, Ovolo Glazing Bead

HARDWARE-ACCESSORIES: Single Point Lock, Natural Brass Hardware, Screen: Swinging Screen, BetterVue Fiberglass Screen, Screen(s) Applied

CASING-JAMBS-TRIM: Standard Brickmould , Standard Sill Nosing , Apply Exterior Casing/Accessories, 5 5/16" Jambs, Offset Jambs: No Offset, Jambs Applied, 10 1/16" Clips

SPECIES-FINISH-COLOR: Leave All Pine, Exterior Frame Finish: K-Kron2, Exterior Sash Finish: K-Kron2, Match All Exterior Colors, Ultra Pure White Exterior, Colored Prefinish Interior Frame, Colored Prefinish Interior Sash, Match All Interior Colors, Ultra Pure White Interior, Rustic Screen, Screen Finish: Colored Prefinish, Screen Finish Color: Ultra Pure White, Standard Fingerjoints

MANUFACTURER NOTES:

Number of installation clips applied is configured for a DP20 installation design pressure. Kolbe also recommends adding an additional 1/2" to the standard rough opening.

RO - 32.5°	
TT [[28" RO - 28.5"
	Scaled to Fit

AS VIEWED FROM EXTERIOR

\$1,430.72

\$1,123.57

Rough Opening: 28 1/2" X 32 1/2" Frame Size: 28" X 32" Unit Dimension: 30 1/4" X 33 47/64"



\$1,123.57

Scaled to Fit

- 30 -RO - 30.5

Rough Opening: 30 1/2" X 16 1/2" Frame Size: 30" X 16" Unit Dimension: 32 1/2" X 18"



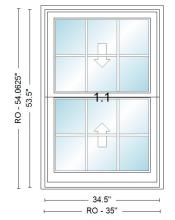
001-1

Line	Number	

Scaled To Fit

Label	DOWNSTAIRS
Product Name	Heritage Rectangle Double Hung (WDH)
Configured in PK Version	644

AS VIEWED FROM EXTERIOR



	110 - 55	1	
Quantity			(4)
Cubic Feet			10.19
Unit Price			\$1,804.41
Extended Price			\$7,217.64

*** Pricing Details ***

Base Price	\$581.59
Lower Glass PDL	\$178.60
Upper Glass PDL	\$178.60
Screen	\$29.70
Non-Standard Size	\$136.89
Lower Glass Glass	\$3.69
Upper Glass Glass	\$3.69
Exterior Finish	\$270.55
Screen Prep	\$21.00
Interior Finish	\$204.97
Extension Jamb	\$57.36
Lower Glass Lite Finish	\$56.93
Upper Glass Lite Finish	\$56.93
Installation Clips	\$23.90

*** Notes ***

Manufacturer Note: Number of installation clips applied is configured for a DP20 installation design pressure. Kolbe also recommends adding an additional 1/2" to the standard rough opening.

*** Overall Dimensions ***

Overall Frame Width	34 1/2"
Overall Frame Height	53 1/2"
Overall Rough Opening Width	35"
Overall Rough Opening Height	54 1/16"
Overall Unit Dimension Width	36 7/8"
Overall Unit Dimension Height	55 3/16"

Call Width Custom Custom **Call Height Individual Frame Width** 34 1/2" **Individual Frame Height** 53 1/2" **Glass Width** 29" **Glass Height** 22 17/32" *** Casing-Jambs-Trim *** Exterior Casing/Accessories Standard Brickmould **Back Bevel** No Sill Nosing Standard Sill Nosing **Extended Horns** No Apply Exterior Casing/Accessories Yes **Back Priming of Casing** No Back Priming of Frame No **Jamb Depth** 5 5/16" Jambs Exact No Jambs Applied Yes Installation Clips 10 1/16" Clips Kolbe Installation Consulting No *** Performance *** Performance Standard Performance *** Unit *** Unit Type Complete Unit Model Sterling Production Current Sash Material Wood **Basic Jamb Profile** Beveled *** Glass *** Double Glazed Glass Thickness Glass Solar Low-E **Glass Spacer** Mill Finish **High Altitude** No Glass Preserve / Neat Coating Glass Preserve without Neat Coating **Glazing Bead** Ovolo Upper Glass - Glass Type Clear Upper Glass - Obscure / Opaque Glass None Upper Glass NOT Tempered Lower Glass - Glass Type Clear Lower Glass - Obscure / Opaque Glass None Lower Glass NOT Tempered *** Lite Divisions - Upper *** Lite Division Performance Divided Lites Bar Profile - Interior Ovolo Bar Size 5/8" Internal Spacers Mill Finish Second Bar Size None Grid Pattern Colonial

*** Dimensions ***



Printed By: Steve Davis Created: 7/14/2020

This report does not include Non-Kolbe Items

Colonial Divison

2020 Pricing

3W2H

Window and Door Details Page 7 of 27

*** Lit	e Divisions - Lower ***
Lite Division	Performance Divided Lites
Bar Profile - Interior	Ovolo
Bar Size	5/8"
Internal Spacers	Mill Finish
Second Bar Size	None
Grid Pattern	Colonial
Colonial Divison	3W2H
Lite Bar Alignment	Align Vertical
*** Ha	rdware-Accessories ***
Lock Style	Signature
Hardware Color	Clay (Rustic)
Bottom Sash Lift Handle(s)	No
Screen	Half Screen
Mesh Type	BetterVue Fiberglass
Screen(s) Applied	No
Jambliner	Beige
Window Opening Control De	evice No
Class 5 Balance	No
*** Sp	pecies-Finish-Color ***
Change Species	Leave All Pine
Exterior Frame Finish	K-Kron2
Exterior Sash Finish	K-Kron2
Match All Exterior Colors	Yes
Exterior Color	Ultra Pure White
Interior Frame Finish	Colored Prefinish
Interior Sash Finish	Colored Prefinish
Match All Interior Colors	Yes
Interior Color	Ultra Pure White
Jambliner Cover	Wood Wrapped
Vertical Weatherstrip Color	Beige
Fingerjoints	Standard Fingerjoints



Printed By: Steve Davis Created: 7/14/2020

Custom

Window and Door Details

002-1

Call Width

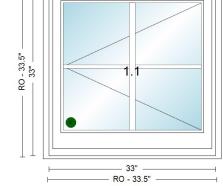
L	ine	Number	

Label

Scaled To Fit

DOWNSTAIRS **Product Name** Heritage Rectangle Inswing Casement (WICS) **Configured in PK Version** 644

AS VIEWED FROM EXTERIOR



Quantity	(1)
Cubic Feet	5.37
Unit Price	\$1,487.04
Extended Price	\$1,487.04

*** Pricing Details ***

Base Price	\$453.39
PDL	\$119.07
Non-Standard Size	\$101.40
Hardware Color	-\$22.92
Glass	\$4.35
Exterior Finish	\$189.76
Casement Unit Multiplier	\$333.17
Interior Finish	\$195.55
Extension Jamb	\$51.42
Lite Finish	\$37.95
Installation Clips	\$23.90

*** Notes ***

Manufacturer Note: Opening(s) designated by a circled 'E' meet most national building codes for emergency escape and rescue requirements. Check local codes for product compliance for desired application.

Manufacturer Note: Number of installation clips applied is configured for a DP20 installation design pressure. Kolbe also recommends adding an additional 1/2" to the standard rough opening.

*** Overall Dimensions ***

Overall Frame Width	33"
Overall Frame Height	33"
Overall Rough Opening Width	33 1/2"
Overall Rough Opening Height	33 1/2"
Overall Unit Dimension Width	35 1/4"
Overall Unit Dimension Height	34 47/64"

*** Dimensions ***

Call Width	Custom
Call Height	Custom
Individual Frame Width	33"
Individual Frame Height	33"
Glass Width	28 5/16"
Glass Height	26 1/8"
*** Cas	sing-Jambs-Trim ***
Exterior Casing/Accessories	Standard Brickmould
Back Bevel	No
Sill Nosing	Standard Sill Nosing
Extended Horns	No
Apply Exterior Casing/Accesso	ories Yes
Back Priming of Casing	No
Back Priming of Frame	No
Jamb Depth	5 5/16"
Jambs Exact	No
Installation Clips	10 1/16" Clips
Kolbe Installation Consulting	No
	Performance ***
Performance	Standard Performance
renormance	
Linit Truce	*** Unit ***
Unit Type Model	Complete Unit
	Inswing
Production	Current
Clad Profile	No
Hinging (Outside View)	Left
Sash Material	Wood
	*** Glass ***
Glass Thickness	Double Glazed
Glass	Solar Low-E
Glass Spacer	Mill Finish
High Altitude	No
Glass Preserve / Neat Coating	
	Glass Preserve without Neat Coating
Glazing Bead	Ovolo
Glass Type	Clear
Obscure / Opaque Glass	None
	NOT Tempered
*** [Lite Divisions ***
Lite Division	Performance Divided Lites
Bar Profile - Interior	Ovolo
Bar Size	5/8"
Internal Spacers	Mill Finish
Second Bar Size	1 1/8"
Crid Dattarn	Oslanial

Printed By: Steve Davis

Created: 7/14/2020

This report does not include Non-Kolbe Items

Grid Pattern

Colonial Divison

Grille Division Type

Vertical Bar Size 1

Horizontal Bar Size 1

2020 Pricing

Colonial

Specified

2W2H

5/8"

1 1/8"

Window and Door Details Page 9 of 27

*** Hardware-Accessories ***		
Window Hardware	Multi-Point Lock	
Hardware Color	Clay (Rustic)	
Hinge Color	Bright Brass	
Screen	Screen	
Mesh Type	BetterVue Fiberglass	
Screen(s) Applied	No	
*** Species-Finish-Color **	**	
Change Species	Leave All Pine	
Exterior Frame Finish	K-Kron2	
Exterior Sash Finish	K-Kron2	
Match All Exterior Colors	Yes	
Exterior Color	Ultra Pure White	
Interior Frame Finish	Colored Prefinish	
Interior Sash Finish	Colored Prefinish	
Match All Interior Colors	Yes	
Interior Color	Ultra Pure White	
Weatherstrip Color	Beige	
Fingerjoints	Standard Fingerjoints	



Printed By: Steve Davis Created: 7/14/2020 Line Number

Product Name

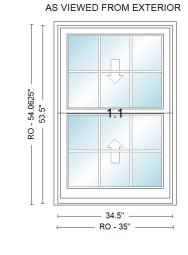
Label

Scaled To Fit

Window and Door Details

V	Vindow and	Door Details	
	003-1	Call Width	Custom
	CHILD'S BED 1	Call Height	Custom
Heritage Rectangle Dou	uble Hung (WDH)	Individual Frame Width	34 1/2"
	644	Individual Frame Height	53 1/2"
/IEWED FROM EXTERIOR		Glass Width	29"
		Glass Height	22 17/32"
			Jambs-Trim ***
		Exterior Casing/Accessories	Standard Brickmould
		Back Bevel	No
		Sill Nosing	Standard Sill Nosing
		Extended Horns	No
1.1		Apply Exterior Casing/Accessories	Yes
		Back Priming of Casing	No
		Back Priming of Frame	No
		Jamb Depth	5 5/16"
		Jambs Exact	No
		Jambs Applied	Yes
34.5"		Installation Clips	10 1/16" Clips
——— RO - 35" ———		Kolbe Installation Consulting	No
	(1)		
	10.19	Performance	ormance *** Standard Performance
	\$1,804.41		
	\$1,804.41		Jnit ***
Pricing Details ***		Unit Type	Complete Unit
	\$581.59	Model	Sterling
	\$178.60	Production	Current
	\$178.60	Sash Material	Wood
	\$29.70	Basic Jamb Profile	Beveled
	\$136.89		ilass ***
	\$3.69	Glass Thickness	Double Glazed
	\$3.69	Glass	Solar Low-E
	\$270.55	Glass Spacer	Mill Finish
	\$21.00	High Altitude	No
	\$204.97	Glass Preserve / Neat Coating	
	\$57.36	Glazing Bead	Glass Preserve without Neat Coating
	\$56.93	Glazing Bead Upper Glass - Glass Type	Ovolo Clear
	\$56.93		
	\$23.90	Upper Glass - Obscure / Opaque G	
*** Notes ***		Upper Glass	NOT Tempered
r of installation clips app		Lower Glass - Glass Type	Clear
allation design pressure.		Lower Glass - Obscure / Opaque G	
ditional 1/2" to the standa	aru rougn	Lower Glass	NOT Tempered
verall Dimensions ***			ions - Upper ***
	34 1/2"	Lite Division	Performance Divided Lites
	53 1/2"	Bar Profile - Interior	Ovolo
dth	35 172	Bar Size	5/8"
	54 1/16"	Internal Spacers	Mill Finish
ight Ath		Second Bar Size	None
dth 	36 7/8"	Grid Pattern	Colonial

Configured in PK Version



Quantity	(1)
Cubic Feet	10.19
Unit Price	\$1,804.41
Extended Price	\$1,804.41

*** Pricing Details ***

Base Price	\$581.59
Lower Glass PDL	\$178.60
Upper Glass PDL	\$178.60
Screen	\$29.70
Non-Standard Size	\$136.89
Lower Glass Glass	\$3.69
Upper Glass Glass	\$3.69
Exterior Finish	\$270.55
Screen Prep	\$21.00
Interior Finish	\$204.97
Extension Jamb	\$57.36
Lower Glass Lite Finish	\$56.93
Upper Glass Lite Finish	\$56.93
Installation Clips	\$23.90

Manufacturer Note: Number of installation clips applied is configured for a DP20 installation design pressure. Kolbe also recommends adding an additional 1/2" to the standard rough opening.

*** Overall Dimensions ***

Overall Frame Width	34 1/2"
Overall Frame Height	53 1/2"
Overall Rough Opening Width	35"
Overall Rough Opening Height	54 1/16"
Overall Unit Dimension Width	36 7/8"
Overall Unit Dimension Height	55 3/16"

*** Dimensions ***



Printed By: Steve Davis Created: 7/14/2020

This report does not include Non-Kolbe Items

2020 Pricing

Window and Door Details Page 11 of 27

3W2H

For warranty information please click this link or visit https://www.kolbewindows.com/resources/warranties

Colonial Divison

*** Lite Div	isions - Lower ***
Lite Division	Performance Divided Lites
Bar Profile - Interior	Ovolo
Bar Size	5/8"
Internal Spacers	Mill Finish
Second Bar Size	None
Grid Pattern	Colonial
Colonial Divison	3W2H
Lite Bar Alignment	Align Vertical
*** Hardwa	re-Accessories ***
Lock Style	Signature
Hardware Color	Clay (Rustic)
Bottom Sash Lift Handle(s)	No
Screen	Half Screen
Mesh Type	BetterVue Fiberglass
Screen(s) Applied	No
Jambliner	Beige
Window Opening Control Device	No
Class 5 Balance	No
*** Specie	s-Finish-Color ***
Change Species	Leave All Pine
Exterior Frame Finish	K-Kron2
Exterior Sash Finish	K-Kron2
Match All Exterior Colors	Yes
Exterior Color	Ultra Pure White
Interior Frame Finish	Colored Prefinish
Interior Sash Finish	Colored Prefinish
Match All Interior Colors	Yes
Interior Color	Ultra Pure White
Jambliner Cover	Wood Wrapped
Vertical Weatherstrip Color	Beige
Fingerjoints	Standard Fingerjoints



Printed By: Steve Davis Created: 7/14/2020

Line Number

Product Name

Label

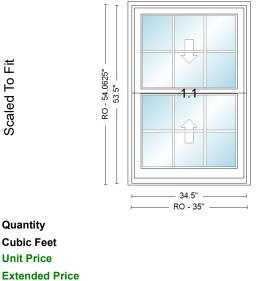
Scaled To Fit

Quantity **Cubic Feet Unit Price**

Window and Door Dataila

V	Vindow and	Door Details	
	004-1	Call Width	Custom
	CHILD'S BED 2	Call Height	Custom
Heritage Rectangle Dou	• • •	Individual Frame Width	34 1/2"
	644	Individual Frame Height	53 1/2"
IEWED FROM EXTERIOR		Glass Width	29"
		Glass Height	22 17/32"
			g-Jambs-Trim ***
		Exterior Casing/Accessories	Standard Brickmould
25		Back Bevel	No
		Sill Nosing	Standard Sill Nosing
1.1		Extended Horns	No
		Apply Exterior Casing/Accessorie	es Yes No
		Back Priming of Casing Back Priming of Frame	No
		Jamb Depth	5 5/16 "
		Jambs Exact	Ne
		Jambs Applied	Yes
34.5" RO - 35"		Installation Clips	10 1/16" Clips
KO - 33	(4)	Kolbe Installation Consulting	No
	(1) 10.19		rformance ***
	\$1,804.41	Performance	Standard Performance
	\$1,804.41	**	* Unit ***
Driving Dotailo ***	\$1,004.41	Unit Type	Complete Unit
Pricing Details ***	\$581.59	Model	Sterling
	\$178.60	Production	Current
	\$178.60	Sash Material	Wood
	\$29.70	Basic Jamb Profile	Beveled
	\$136.89	***	Glass ***
	\$3.69	Glass Thickness	Double Glazed
	\$3.69	Glass	Solar Low-E
	\$270.55	Glass Spacer	Mill Finish
	\$21.00	High Altitude	No
	\$204.97	Glass Preserve / Neat Coating	Close Preserve without Next Casting
	\$57.36	Glazing Bead	Glass Preserve without Neat Coating Ovolo
	\$56.93	Upper Glass - Glass Type	Clear
	\$56.93	Upper Glass - Obscure / Opaque	-
	\$23.90	Upper Glass	NOT Tempered
*** Notes ***		Lower Glass - Glass Type	Clear
r of installation clips app allation design pressure.		Lower Glass - Obscure / Opaque	Glass None
ditional 1/2" to the stand		Lower Glass	NOT Tempered
		*** Lite Div	visions - Upper ***
verall Dimensions ***		Lite Division	Performance Divided Lites
	34 1/2"	Bar Profile - Interior	Ovolo
141	53 1/2"	Bar Size	5/8"
dth	35"	Internal Spacers	Mill Finish
iaht	54 1/16"	a	

Configured in PK Version AS VIEWED FROM E



*** Pricing Details

Base Price	\$581.59
Lower Glass PDL	\$178.60
Upper Glass PDL	\$178.60
Screen	\$29.70
Non-Standard Size	\$136.89
Lower Glass Glass	\$3.69
Upper Glass Glass	\$3.69
Exterior Finish	\$270.55
Screen Prep	\$21.00
Interior Finish	\$204.97
Extension Jamb	\$57.36
Lower Glass Lite Finish	\$56.93
Upper Glass Lite Finish	\$56.93
Installation Clips	\$23.90

Manufacturer Note: Number of installation configured for a DP20 installation design recommends adding an additional 1/2" to opening.

*** Overall Dimension

Overall Frame Width	34 1/2"
Overall Frame Height	53 1/2"
Overall Rough Opening Width	35"
Overall Rough Opening Height	54 1/16"
Overall Unit Dimension Width	36 7/8"
Overall Unit Dimension Height	55 3/16"

*** Dimensions ***



Printed By: Steve Davis Created: 7/14/2020

This report does not include Non-Kolbe Items

Second Bar Size

Colonial Divison

Grid Pattern

2020 Pricing

None

Colonial 3W2H

Window and Door Details Page 13 of 27

*** Lit	e Divisions - Lower ***
Lite Division	Performance Divided Lites
Bar Profile - Interior	Ovolo
Bar Size	5/8"
Internal Spacers	Mill Finish
Second Bar Size	None
Grid Pattern	Colonial
Colonial Divison	3W2H
Lite Bar Alignment	Align Vertical
*** Ha	rdware-Accessories ***
Lock Style	Signature
Hardware Color	Clay (Rustic)
Bottom Sash Lift Handle(s)	No
Screen	Half Screen
Mesh Type	BetterVue Fiberglass
Screen(s) Applied	No
Jambliner	Beige
Window Opening Control De	evice No
Class 5 Balance	No
*** Sp	pecies-Finish-Color ***
Change Species	Leave All Pine
Exterior Frame Finish	K-Kron2
Exterior Sash Finish	K-Kron2
Match All Exterior Colors	Yes
Exterior Color	Ultra Pure White
Interior Frame Finish	Colored Prefinish
Interior Sash Finish	Colored Prefinish
Match All Interior Colors	Yes
Interior Color	Ultra Pure White
Jambliner Cover	Wood Wrapped
Vertical Weatherstrip Color	Beige
Fingerjoints	Standard Fingerjoints



Printed By: Steve Davis Created: 7/14/2020

005-1

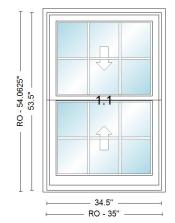
l ine	Number	
LIIIe	Number	

Label

Scaled To Fit

ADULT BED Heritage Rectangle Double Hung (WDH) **Product Name Configured in PK Version** 644

AS VIEWED FROM EXTERIOR



	10 = 35	
Quantity		(1)
Cubic Feet		10.19
Unit Price		\$1,804.41
Extended Price		\$1,804.41

*** Pricing Details ***

Base Price	\$581.59
Lower Glass PDL	\$178.60
Upper Glass PDL	\$178.60
Screen	\$29.70
Non-Standard Size	\$136.89
Lower Glass Glass	\$3.69
Upper Glass Glass	\$3.69
Exterior Finish	\$270.55
Screen Prep	\$21.00
Interior Finish	\$204.97
Extension Jamb	\$57.36
Lower Glass Lite Finish	\$56.93
Upper Glass Lite Finish	\$56.93
Installation Clips	\$23.90

*** Notes ***

Manufacturer Note: Number of installation clips applied is configured for a DP20 installation design pressure. Kolbe also recommends adding an additional 1/2" to the standard rough opening.

*** Overall Dimensions ***

Overall Frame Width	34 1/2"
Overall Frame Height	53 1/2"
Overall Rough Opening Width	35"
Overall Rough Opening Height	54 1/16"
Overall Unit Dimension Width	36 7/8"
Overall Unit Dimension Height	55 3/16"

Call Width Custom Custom **Call Height Individual Frame Width** 34 1/2" **Individual Frame Height** 53 1/2" **Glass Width** 29" **Glass Height** 22 17/32" *** Casing-Jambs-Trim *** Exterior Casing/Accessories Standard Brickmould **Back Bevel** No Sill Nosing Standard Sill Nosing **Extended Horns** No Apply Exterior Casing/Accessories Yes **Back Priming of Casing** No Back Priming of Frame No **Jamb Depth** 5 5/16" Jambs Exact No Jambs Applied Yes Installation Clips 10 1/16" Clips Kolbe Installation Consulting No *** Performance *** Performance Standard Performance *** Unit *** Unit Type Complete Unit Model Sterling Production Current Sash Material Wood **Basic Jamb Profile** Beveled *** Glass *** Double Glazed Glass Thickness Glass Solar Low-E **Glass Spacer** Mill Finish **High Altitude** No Glass Preserve / Neat Coating Glass Preserve without Neat Coating **Glazing Bead** Ovolo Clear Upper Glass - Glass Type Upper Glass - Obscure / Opaque Glass None Upper Glass NOT Tempered Lower Glass - Glass Type Clear Lower Glass - Obscure / Opaque Glass None Lower Glass NOT Tempered *** Lite Divisions - Upper *** Lite Division Performance Divided Lites Bar Profile - Interior Ovolo Bar Size 5/8" Internal Spacers Mill Finish Second Bar Size None Grid Pattern Colonial

*** Dimensions ***



Printed By: Steve Davis Created: 7/14/2020

This report does not include Non-Kolbe Items

Colonial Divison

2020 Pricing

3W2H

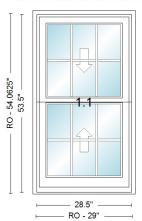
Window and Door Details Page 15 of 27

*** Lite Divisions - Lower	r ***		
Lite Division	Performance Divided Lites		
Bar Profile - Interior	Ovolo		
Bar Size	5/8"		
Internal Spacers	Mill Finish		
Second Bar Size	None		
Grid Pattern	Colonial		
Colonial Divison	3W2H		
Lite Bar Alignment	Align Vertical		
*** Hardware-Accessories	s ***		
Lock Style	Signature		
Hardware Color	Clay (Rustic)		
Bottom Sash Lift Handle(s)	No		
Screen	Half Screen		
Mesh Type	BetterVue Fiberglass		
Screen(s) Applied	No		
Jambliner	Beige		
Window Opening Control Device	No		
Class 5 Balance	No		
*** Species-Finish-Color	- ***		
Change Species	Leave All Pine		
Exterior Frame Finish	K-Kron2		
Exterior Sash Finish	K-Kron2		
Match All Exterior Colors	Yes		
Exterior Color	Ultra Pure White		
Interior Frame Finish	Colored Prefinish		
Interior Sash Finish	Colored Prefinish		
Match All Interior Colors	Yes		
Interior Color	Ultra Pure White		
Jambliner Cover	Wood Wrapped		
Vertical Weatherstrip Color	Beige		
Fingerjoints	Standard Fingerjoints		



Printed By: Steve Davis Created: 7/14/2020

Line Number		006-1
Label		ADULT BED
Product Name	Heritage Rectangle Do	uble Hung (WDH)
Configured in PK Ve	rsion	644
	AS VIEWED FROM EXTERIOR	



	⊢ RO - 29" – –	
Quantity		(2)
Cubic Feet		8.42
Unit Price		\$1,683.45
Extended Price		\$3,366.90
	*** Pricing Details ***	

	0
Base Price	\$512.06
Lower Glass PDL	\$178.60
Upper Glass PDL	\$178.60
Screen	\$26.80
Non-Standard Size	\$136.89
Lower Glass Glass	\$2.93
Upper Glass Glass	\$2.93
Exterior Finish	\$246.50
Screen Prep	\$21.00
Interior Finish	\$186.86
Extension Jamb	\$52.51
Lower Glass Lite Finish	\$56.93
Upper Glass Lite Finish	\$56.93
Installation Clips	\$23.90

*** Notes ***

Manufacturer Note: Number of installation clips applied is configured for a DP20 installation design pressure. Kolbe also recommends adding an additional 1/2" to the standard rough opening.

*** Overall Dimensions ***

Overall Frame Width	28 1/2"
Overall Frame Height	53 1/2"
Overall Rough Opening Width	29"
Overall Rough Opening Height	54 1/16"
Overall Unit Dimension Width	30 7/8"
Overall Unit Dimension Height	55 3/16"

Call Width	Custom
Call Height	Custom
Individual Frame Width	28 1/2"
Individual Frame Height	53 1/2"
Glass Width	23"
Glass Height	22 17/32"
*** Casing-Jamb	s-Trim ***
Exterior Casing/Accessories	Standard Brickmould
Back Bevel	No
Sill Nosing	Standard Sill Nosing
Extended Horns	No
Apply Exterior Casing/Accessories	Yes
Back Priming of Casing	No
Back Priming of Frame	No
Jamb Depth	5 5/16"
Jambs Exact	No
Jambs Applied	Yes
Installation Clips	10 1/16" Clips
Kolbe Installation Consulting	No
*** Performar	1ce ***
Performance	Standard Performance
*** Unit *	***
Unit Type	Complete Unit
Model	Sterling
Production	Current
Sash Material	Wood
Basic Jamb Profile	Beveled
*** Glass	***
Glass Thickness	Double Glazed
Glass	Solar Low-E
Glass Spacer	Mill Finish
High Altitude	No
Glass Preserve / Neat Coating	
	ss Preserve without Neat Coating
Glazing Bead	Ovolo
Upper Glass - Glass Type	Clear
Upper Glass - Obscure / Opaque Glass	None
Upper Glass	NOT Tempered
Lower Glass - Glass Type	Clear
Lower Glass - Obscure / Opaque Glass	None
Lower Glass	NOT Tempered
*** Lite Divisions	- Upper ***
Lite Division	Performance Divided Lites
Bar Profile - Interior	Ovolo
Bar Size	5/8"
Internal Spacers	Mill Finish
Second Bar Size	None

*** Dimensions ***



Scaled To Fit

Printed By: Steve Davis Created: 7/14/2020

This report does not include Non-Kolbe Items

2020 Pricing

Colonial

3W2H

Window and Door Details Page 17 of 27

For warranty information please click this link or visit https://www.kolbewindows.com/resources/warranties

Grid Pattern

Colonial Divison

*** Lite Divisions - Lower	r ***		
Lite Division	Performance Divided Lites		
Bar Profile - Interior	Ovolo		
Bar Size	5/8"		
Internal Spacers	Mill Finish		
Second Bar Size	None		
Grid Pattern	Colonial		
Colonial Divison	3W2H		
Lite Bar Alignment	Align Vertical		
*** Hardware-Accessories	s ***		
Lock Style	Signature		
Hardware Color	Clay (Rustic)		
Bottom Sash Lift Handle(s)	No		
Screen	Half Screen		
Mesh Type	BetterVue Fiberglass		
Screen(s) Applied	No		
Jambliner	Beige		
Window Opening Control Device	No		
Class 5 Balance	No		
*** Species-Finish-Color	- ***		
Change Species	Leave All Pine		
Exterior Frame Finish	K-Kron2		
Exterior Sash Finish	K-Kron2		
Match All Exterior Colors	Yes		
Exterior Color	Ultra Pure White		
Interior Frame Finish	Colored Prefinish		
Interior Sash Finish	Colored Prefinish		
Match All Interior Colors	Yes		
Interior Color	Ultra Pure White		
Jambliner Cover	Wood Wrapped		
Vertical Weatherstrip Color	Beige		
Fingerjoints	Standard Fingerjoints		



Printed By: Steve Davis Created: 7/14/2020 2020 Pricing Window and Door Details Page 18 of 27

	⊢ 34.5"	
	⊢ RO - 35"	
Quantity		(1)
Cubic Feet		10.19
Unit Price		\$1,804.41
Extended Price		\$1,804.41
	*** Pricing Details ***	
Base Price		\$581.59
Lower Glass PDL		\$178.60
Upper Glass PDL		\$178.60
Screen		\$29.70
Non-Standard Size		\$136.89
Lower Glass Glass		\$3.69
Upper Glass Glass		\$3.69
Exterior Finish		\$270.55
Screen Prep		\$21.00
Interior Finish		\$204.97
Extension Jamb		\$57.36
Lower Glass Lite Finish		\$56.93
Upper Glass Lite Finish		\$56.93

*** Notes ***

Manufacturer Note: Number of installation clips applied is configured for a DP20 installation design pressure. Kolbe also recommends adding an additional 1/2" to the standard rough opening.

*** Overall Dimensions ***

Overall Frame Width	34 1/2"
Overall Frame Height	53 1/2"
Overall Rough Opening Width	35"
Overall Rough Opening Height	54 1/16"
Overall Unit Dimension Width	36 7/8"
Overall Unit Dimension Height	55 3/16"

Call Width	Custom
Call Height	Custom
Individual Frame Width	34 1/2"
Individual Frame Height	53 1/2"
Glass Width	29"
Glass Height	22 17/32"
*** Casing-Jambs-Tri	m ***
Exterior Casing/Accessories	Standard Brickmould
Back Bevel	No
Sill Nosing	Standard Sill Nosing
Extended Horns	No
Apply Exterior Casing/Accessories	Yes
Back Priming of Casing	No
Back Priming of Frame	No
Jamb Depth	5 5/16"
Jambs Exact	No
Jambs Applied	Yes
Installation Clips	10 1/16" Clips
Kolbe Installation Consulting	No
*** Performance **	**
Performance	Standard Performance
*** Unit ***	
Unit Type	Complete Unit
Model	Sterling
Production	Current
Sash Material	Wood
Basic Jamb Profile	Beveled
*** Glass ***	
Glass Thickness	Double Glazed
Glass	Solar Low-E
Glass Spacer	Mill Finish
High Altitude	No
Glass Preserve / Neat Coating	
	eserve without Neat Coating
Glazing Bead	Ovolo
Upper Glass - Glass Type	Clear
Upper Glass - Obscure / Opaque Glass	None
Upper Glass	NOT Tempered
Lower Glass - Glass Type	Clear
Lower Glass - Obscure / Opaque Glass	None
Lower Glass	NOT Tempered
*** Lite Divisions - Upp	ber ***

	- 1 1
Lite Division	Performance Divided Lites
Bar Profile - Interior	Ovolo
Bar Size	5/8"
Internal Spacers	Mill Finish
Second Bar Size	None
Grid Pattern	Colonial
Colonial Divison	3W2H

*** Dimensions ***



Installation Clips

Printed By: Steve Davis Created: 7/14/2020

This report does not include Non-Kolbe Items

\$23.90

2020 Pricing

Window and Door Details Page 19 of 27

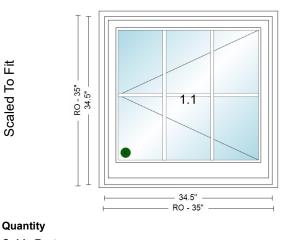
*** Lite Div	isions - Lower ***
Lite Division	Performance Divided Lites
Bar Profile - Interior	Ovolo
Bar Size	5/8"
Internal Spacers	Mill Finish
Second Bar Size	None
Grid Pattern	Colonial
Colonial Divison	3W2H
Lite Bar Alignment	Align Vertical
*** Hardwa	re-Accessories ***
Lock Style	Signature
Hardware Color	Clay (Rustic)
Bottom Sash Lift Handle(s)	No
Screen	Half Screen
Mesh Type	BetterVue Fiberglass
Screen(s) Applied	No
Jambliner	Beige
Window Opening Control Device	No
Class 5 Balance	No
*** Specie	s-Finish-Color ***
Change Species	Leave All Pine
Exterior Frame Finish	K-Kron2
Exterior Sash Finish	K-Kron2
Match All Exterior Colors	Yes
Exterior Color	Ultra Pure White
Interior Frame Finish	Colored Prefinish
Interior Sash Finish	Colored Prefinish
Match All Interior Colors	Yes
Interior Color	Ultra Pure White
Jambliner Cover	Wood Wrapped
Vertical Weatherstrip Color	Beige
Fingerjoints	Standard Fingerjoints



Printed By: Steve Davis Created: 7/14/2020 2020 Pricing Window and Door Details Page 20 of 27

Line Number008-1LabelBASEMENTProduct NameHeritage Rectangle Inswing Casement (WICS)Configured in PK Version644

AS VIEWED FROM EXTERIOR



Quantity	(1)
Cubic Feet	5.87
Unit Price	\$1,643.26
Extended Price	\$1,643.26
*** 0	· · ·

*** Pricing Details ***

Base Price	\$468.60
PDL	\$178.60
Non-Standard Size	\$101.40
Hardware Color	\$11.99
Glass	\$4.67
Hinge Color	\$8.76
Exterior Finish	\$198.85
Casement Unit Multiplier	\$342.58
Interior Finish	\$195.55
Extension Jamb	\$51.42
Lite Finish	\$56.93
Installation Clips	\$23.90

*** Notes ***

Manufacturer Note: Opening(s) designated by a circled 'E' meet most national building codes for emergency escape and rescue requirements. Check local codes for product compliance for desired application.

Manufacturer Note: Number of installation clips applied is configured for a DP20 installation design pressure. Kolbe also recommends adding an additional 1/2" to the standard rough opening.

*** Overall Dimensions ***

Overall Frame Width	34 1/2"
Overall Frame Height	34 1/2"
Overall Rough Opening Width	35"
Overall Rough Opening Height	35"
Overall Unit Dimension Width	36 3/4"
Overall Unit Dimension Height	36 15/64"

*** Dimensions ***	
Call Width	Custom
Call Height	Custom
Individual Frame Width	34 1/2"
Individual Frame Height	34 1/2"
Glass Width	29 13/16"
Glass Height	29 13/10
· · · · · · · · · · · · · · · · · · ·	21 5/0
*** Casing-Jambs-Trim ***	Standard Brickmould
Exterior Casing/Accessories Back Bevel	Standard Brickmould No
Sill Nosing	Standard Sill Nosing
•	5
Extended Horns	No Yes
Apply Exterior Casing/Accessories	
Back Priming of Casing	No
Back Priming of Frame	No
Jamb Depth	5 5/16"
Jambs Exact	No
Installation Clips	10 1/16" Clips
Kolbe Installation Consulting	No
*** Performance ***	
Performance	Standard Performance
*** Unit ***	
Unit Type	Complete Unit
Model	Inswing
Production	Current
Clad Profile	No
Hinging (Outside View)	Left
Sash Material	Wood
*** Glass ***	
Glass Thickness	Double Glazed
Glass	Solar Low-E
Glass Spacer	Mill Finish
High Altitude	No
Glass Preserve / Neat Coating	
	e without Neat Coating
Glazing Bead	Ovolo
Glass Type	Clear
Obscure / Opaque Glass	None
	NOT Tempered
*** Lite Divisions ***	
Lite Division Per	formance Divided Lites
Bar Profile - Interior	Ovolo
Bar Size	5/8"
Internal Spacers	Mill Finish
Second Bar Size	None
Grid Pattern	Colonial
Colonial Divison	3W2H
Grille Division Type	Specified
*** Hardware-Accessories **	*

*** Hardware-Accessories ***



Printed By: Steve Davis Created: 7/14/2020

This report does not include Non-Kolbe Items

Multi-Point Lock

2020 Pricing Window and Door Details Page 21 of 27

For warranty information please click this link or visit <u>https://www.kolbewindows.com/resources/warranties</u>

Window Hardware

Hardware Color	Antique Brass
Hinge Color	Antique Brass
Screen	Screen
Mesh Type	BetterVue Fiberglass
Screen(s) Applied	No
*** Species-Finish-Color ***	
Change Species	Leave All Pine
Exterior Frame Finish	K-Kron2
Exterior Sash Finish	K-Kron2
Match All Exterior Colors	Yes
Exterior Color	Ultra Pure White
Interior Frame Finish	Colored Prefinish
Interior Sash Finish	Colored Prefinish
Match All Interior Colors	Yes
Interior Color	Ultra Pure White
Weatherstrip Color	Beige
Fingerjoints	Standard Fingerjoints



Printed By: Steve Davis Created: 7/14/2020

Standard Brickmould

Standard Sill Nosing

28"

32"

No

No

Yes

No

No

No

No

5 5/16"

10 1/16" Clips

Complete Unit

Double Glazed

Glass Preserve without Neat Coating

Solar Low-E Mill Finish

Inswing

Current

No

Left

No

Ovolo

Clear

None

Ovolo

5/8"

1 1/8"

Colonial

Specified

2W2H

5/8"

1 1/8"

Mill Finish

NOT Tempered

Performance Divided Lites

Wood

Standard Performance

23 5/16"

25 1/8"

Window and Door Details

Individual Frame Width

Individual Frame Height

Exterior Casing/Accessories

Apply Exterior Casing/Accessories

*** Casing-Jambs-Trim ***

*** Performance ***

*** Unit ***

*** Glass ***

*** Lite Divisions ***

Glass Width

Glass Height

Back Bevel

Sill Nosing

Extended Horns

Jamb Depth

Jambs Exact

Performance

Unit Type

Production

Clad Profile

Sash Material

Glass Thickness

Glass Spacer High Altitude

Glazing Bead

Glass Type

Lite Division

Bar Size

Bar Profile - Interior

Internal Spacers

Second Bar Size

Colonial Divison

Grille Division Type

Vertical Bar Size 1

Window Hardware

Hardware Color

Horizontal Bar Size 1

Grid Pattern

Hinging (Outside View)

Glass Preserve / Neat Coating

Obscure / Opaque Glass

Model

Glass

Installation Clips

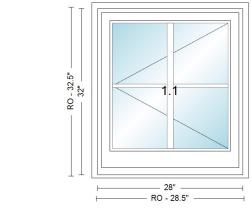
Back Priming of Casing

Back Priming of Frame

Kolbe Installation Consulting

Line Number	009-1
Label	DOWNSTAIRS
Product Name	Heritage Rectangle Inswing Casement (WICS)
Configured in PK V	ersion 644

AS VIEWED FROM EXTERIOR



Scaled To Fit

Quantity	(1)
Cubic Feet	4.42
Unit Price	\$1,430.72
Extended Price	\$1,430.72

*** Pricing Details ***

\$426.59
\$119.07
\$101.40
\$11.99
\$3.48
\$8.76
\$171.76
\$317.23
\$162.96
\$45.63
\$37.95
\$23.90

*** Notes ***

Manufacturer Note: Number of installation clips applied is configured for a DP20 installation design pressure. Kolbe also recommends adding an additional 1/2" to the standard rough opening.

*** Overall Dimensions ***	
Overall Frame Width	28"
Overall Frame Height	32"
Overall Rough Opening Width	28 1/2"
Overall Rough Opening Height	32 1/2"
Overall Unit Dimension Width	30 1/4"
Overall Unit Dimension Height	33 47/64"
*** Dimensions ***	

Call Width

Call Height



Printed By: Steve Davis Created: 7/14/2020

This report does not include Non-Kolbe Items

Custom

Custom

2020 Pricing

Multi-Point Lock

Antique Brass

Window and Door Details Page 23 of 27

*** Hardware-Accessories ***

Hinge Color	Antique Brass
Screen	Screen
Mesh Type	BetterVue Fiberglass
Screen(s) Applied	No
*** Species-Finish-Color ***	
Change Species	Leave All Pine
Exterior Frame Finish	K-Kron2
Exterior Sash Finish	K-Kron2
Match All Exterior Colors	Yes
Exterior Color	Ultra Pure White
Interior Frame Finish	Colored Prefinish
Interior Sash Finish	Colored Prefinish
Match All Interior Colors	Yes
Interior Color	Ultra Pure White
Weatherstrip Color	Beige
Fingerjoints	Standard Fingerjoints



Printed By: Steve Davis Created: 7/14/2020

Standard Brickmould

Standard Performance

30"

16"

No

23 13/16"

9 13/16"

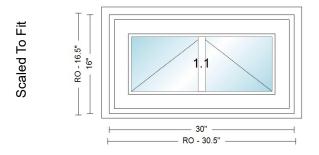
Window and Door Details

010-1

Ιi	ne	Num	ber	

Label	BASEMENT BATH
Product Name	Heritage Rectangle Awning (WAW)
Configured in PK Version	644

AS VIEWED FROM EXTERIOR



Quantity	(1)
Cubic Feet	2.37
Unit Price	\$1,123.57
Extended Price	\$1,123.57
*** Pricing Deta	ils ***

Base Price	\$394.73
Dase Frice	\$354.75
PDL	\$59.54
Screen	\$76.05
Non-Standard Size	\$130.37
Glass	\$2.39
Exterior Finish	\$134.64
Push-Out (Venting)	\$102.85
Interior Finish	\$105.74
Extension Jamb	\$27.78
Lite Finish	\$18.98
Screen Finish	\$46.61
Installation Clips	\$23.90

*** Notes ***

Manufacturer Note: Number of installation clips applied is configured for a DP20 installation design pressure. Kolbe also recommends adding an additional 1/2" to the standard rough opening.

*** Overall Dimensions ***	
Overall Frame Width	30"
Overall Frame Height	16"
Overall Rough Opening Width	30 1/2"
Overall Rough Opening Height	16 1/2"
Overall Unit Dimension Width	32 1/2"
Overall Unit Dimension Height	18"
*** Dimensions ***	

Call Width

Call Height



Printed By: Steve Davis Created: 7/14/2020

This report does not include Non-Kolbe Items

Custom

Custom

2020 Pricing

Window and Door Details Page 25 of 27

For warranty information please click this link or visit https://www.kolbewindows.com/resources/warranties

NOT Tempered *** Lite Divisions *** Performance Divided Lites Bar Profile - Interior Ovolo 1 1/8" Mill Finish Second Bar Size None Colonial 2W1H Grille Division Type Specified

	*** Hardware-Accessories ***	
Window Hardware		Single Point Lock
Hardware Color		Natural Brass
Screen		Swinging Screen

Back Priming of Frame Jamb Depth Jambs Exact

Individual Frame Width

Individual Frame Height

Exterior Casing/Accessories

Glass Width

Glass Height

Back Bevel

Performance

Lite Division

Internal Spacers

Colonial Divison

Grid Pattern

Bar Size



*** Casing-Jambs-Trim ***

*** Performance ***

*** Unit ***			
Unit Type	Complete Unit		
Model	Push Out		
Production	Current		
Hinging	Venting		
Sash Material	Wood		
*** Glass ***			
Glass Thickness	Double Glazed		
Glass	Solar Low-E		
Glass Spacer	Mill Finish		
High Altitude	No		
Glass Preserve / Neat Coating	Glass Preserve without Neat Coating		
Glazing Bead	Ovolo		
Glass Type	Clear		
Obscure / Opaque Glass	None		

Mesh Type	BetterVue Fiberglass
Screen(s) Applied	Yes
*** Species-Finish-Color ***	
Change Species	Leave All Pine
Exterior Frame Finish	K-Kron2
Exterior Sash Finish	K-Kron2
Match All Exterior Colors	Yes
Exterior Color	Ultra Pure White
Interior Frame Finish	Colored Prefinish
Interior Sash Finish	Colored Prefinish
Match All Interior Colors	Yes
Interior Color	Ultra Pure White
Screen Color	Rustic
Screen Finish	Colored Prefinish
Screen Finish Color	Ultra Pure White
Fingerjoints	Standard Fingerjoints



Printed By: Steve Davis Created: 7/14/2020 2020 Pricing

Notes / Totals / Signature

Comments:

KOLBE HERITAGE STERLING WOOD WINDOWS -BRICKMOLD EXTERIOR CASING LOW E GLASS WITH ARGON SDL GRILLS 5/8" PUTTY/ TRADITIONAL HALF SCREENS WITH BETTERVIEW MESH FACTORY PAINTED EXTERIOR AND INTERIOR-COLOR TBD HARDWARE FINISH TBD-QUOTED STANDARD

FULL REMOVAL AND REPLACEMENT SCOPE INCLUDED INTERIOR TRIM STANDARD LEAD SAFE WINDOW AND MOULDING REPLACEMENT

Total Quantity: 14	Total Cubic Feet: 116.34	Total Perimeter Feet: 2,218.00	Sub-Total*:	\$23,486.77
			Total Tax:	\$1,409.21
			Total Freight:	\$0.00
			Total Labor:	\$14,700.00
			Total Amount	¢20 505 09
			Total Amount:	\$39,595.98

Total Amount includes Kolbe and/or Non-Kolbe lines if applicable

Signature: _

Date: _

Purchase Order: _



Printed By: Steve Davis 2020 Pricing Created: 7/14/2020 Notes / Totals / Signature Page 27 of 27 For warranty information please click this link or visit <u>https://www.kolbewindows.com/resources/warranties</u>